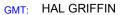


## MONTHLY MEMBERSHIP PROGRESS REPORT

District 2 T1

Results as of: 2/28/2014

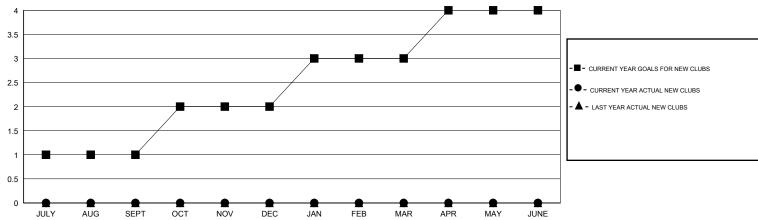


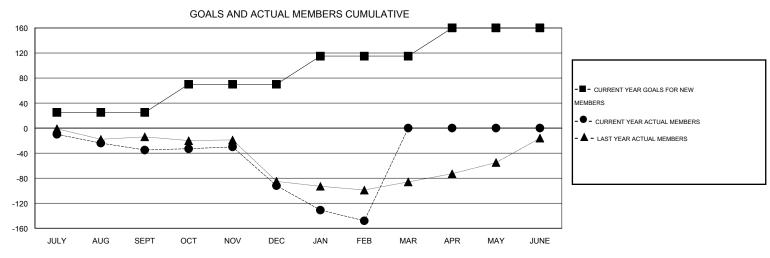
## **LOCATION TEXAS**

GMT CA 1

Clubs					Members				
	RESU	LTS FOR 2013-2014			RESULTS FOR 2013-2014				
QUARTER	NEW CLUB GOAL	ACTUAL NEW CLUBS	ACTUAL DROPPED CLUBS	ACTUAL NET GAIN/ LOSS	QUARTER	NEW MEMBER GOAL	ACTUAL TOTAL MEMBERS ADDED	ACTUAL DROPPED MEMBERS	ACTUAL NET GAIN/ LOSS
JULY/AUG/SEPT	1	0	0	0	JULY/AUG/SEPT	25	44	79	-35
OCT/NOV/DEC JAN/FEB/MAR	1	0	4 0	-4 0	OCT/NOV/DEC  JAN/FEB/MAR	45 45	46 33	103 89	-57 -56
APR/MAY/JUNE	1	0	0	0	APR/MAY/JUNE	45	0	0	0

## GOALS AND ACTUAL NEW CLUBS CUMULATIVE





DROPPED CLUBS: 4		31 CLUBS OF 49 ADDED 1 OR MORE	GENDER DISTRIBUTION		
		NEW MEMBERS	MALE	1,056 (74.68%)	
DROPPED MEMBERS			FEMALE	358 (25.32%)	
DECEASED	14	CLICK HERE FOR HEALTH			172
CLUB CANCELLED 65		ASSESSMENT DATA	FAMILY UNIT MEMBERS		
OTHER	192		HEAD OF HOUSEHOLD		
TOTAL	271		NON-HEAD OF HOUSEHOL	D	86